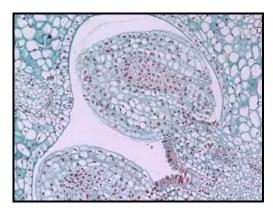
INFINITY2-2



Outline

INFINITY2-2 digital CCD color or monochrome camera offers excellent sensitivity and high resolution. This is an ideal camera for brightfield, darkfield, and DIC imaging applications where higher resolution archiving and a wide dynamic range are routinely required. With 1616X1216 resolution and on-board processing, the INFINITY2-2 delivers outstanding image quality for a wide variety of scientific applications.



Live video preview provides for real-time focus while auto exposure and auto white balance efficiently capture your optimal image. An intuitive user application provides camera controls while full integration to popular third-party imaging applications is available through our TWAIN drivers.

The USB 2.0 digital interface ensures a simple plug and play installation - and one standard cable minimizes camera clutter. No framegrabber required.

Every INFINITY camera now includes INFINITY ANALYZE software for advanced camera control, image processing, measuring and annotation.

The INFINITY2-2 camera is supported by an experienced team of technical support and imaging experts. We understand your imaging needs and are here to help you get the most out of your camera.

2.0 Megapixel CCD USB 2.0 Camera

High Resolution CCD Color or Monochrome Microscopy Camera for Qualitative Image Archiving

Now includes INFINITY ANALYZE Software!

Performance Features

- The high-speed USB 2.0 interface eliminates a framegrabber and facilitates ease of installation on both laptop and desktop computers
- The low noise characteristic of the INFINITY2-2, 2.0 megapixel CCD image sensor results in crisp color quality for the most demanding brightfield and darkfield microscopy applications including clinical pathology and cytology, histology, life science and geology
- Full color sub-windowing allows for rapid focus and scanning of samples: 12 fps at full 1616X1216 resolution, 30 fps at smaller regions of interest
- □ Select 8 and 12-bit pixel data modes
- The RGB data captured through each pixel contains 30-bits of color image information resulting in 1024 intensity values per color
- Camera control through an intuitive user TWAIN interface results in rapid image capture archiving and documentation for high throughput applications, demanding research environments and teaching facilities
- The INFINITY2-2 has a compact design equipped with a C-Mount, facilitating installation on all microscope configurations including upright, inverted and stereo
- INFINITY cameras are software compatible with Windows 2K, Windows XP and Windows Vista operating systems
- □ MAC compatible
- □ Full one (1) year warranty

Specifications

Camera Sensor

Image Sensor	1/1.8" Interline Sony ICX274 2.01 megapixel color or monochrome progressive scan CCD sensor
Effective Pixels	1616 x1216, 4.4µm square pixels
Frame Rate	12 fps at full resolution, higher fps with binning and
Signal/Noise	ROI >66dB
Digital Output	8 and 12-bit
Read Noise	12 e- rms
Dimensions (W x H x D)	2.00 x 2.50 x 1.63 inches (board level)
	2.25 x 3.85 x 1.56 inches (enclosed)
Camera Controls	
Mass	300g
Power Requirement	USB bus power, or external 5VDC - 500mA
Power Consumption	~2.5Watts
Operating Temperature	0° C to +50° C
Operating Humidity	5%-95%, Non-condensing
Integration Time	1/1000 to 16 sec
Shutter	Global Shutter
ROI	User Selectable
Auto Exposure	Automatic / Manual
White Balance	Automatic / Manual
Gain	Programmable / 1 to 10x
Interface Connector	Standard USB 2.0 high-speed interface
Dimensions (L x W x H)	3.85 x 2.00 x 2.75 inches
Lens Mount	C-Mount lens adapter
Binning Options	2x2, 4x4

Recommended PC Specs:

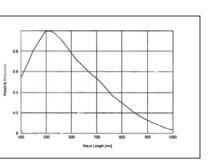
- Pentium 4, 1.3 GHz or higher
- 512 MB RAM
- · 60 MB hard drive free space or more
- USB 2.0 Port
- · Windows 2000, XP or Vista

Minimum PC Specs:

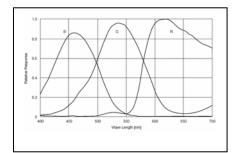
- 600 MHz Processor
- 256 MB of SDRAM
- 20 MB hard drive free space
- USB 2.0 Port

Product Includes:

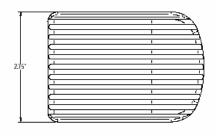
- INFINITY2-2 digital camera for USB 2.0
- · CD-ROM with INFINITY user application software
- TWAIN driver
- Documentation
- USB 2.0 cable

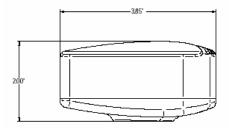


Mono Response Curve









Ordering Information

INFINITY 2-2C - Color Camera INFINITY 2-2M – Monochrome Camera

Full customization available to meet your exact needs!

Electron Microscopy Sciences • PO Box 550, 1560 Industry Road, Hatfield, PA 19440 Tel: 215-412-8400 Fax: 215-412-8450 • www.emsdiasum.com/microscopy

INFINITY2-2