INFINITY3-1



1.4 Megapixel Cooled CCD USB 2.0 Camera

High Resolution Cooled CCD Color or Monochrome Microscopy Camera for Quantitative Image Analysis

Outline

INFINITY3-1 camera is designed to be used in a wide variety of scientific applications. Cooled models are ideal in low-light conditions and where high dynamic range is required. Both color and monochrome product models are available.

With 1392x1040 resolution and on-board processing, these cameras deliver outstanding image quality and value for industrial and scientific imaging applications.



Uncompressed images in live streaming video and still-image capture are provided across a USB 2.0 digital interface. No framegrabber is required.

Hardware and software based synchronization trigger is available as an option provided. On-board memory is available for frame buffering. INFINITY3-1 model cameras are offered in both enclosed and board-level form. Custom form factor (sizes) can be provided.

Every INFINITY camera includes INFINITY ANALYZE software for advanced camera control, image processing, measuring and annotation, and INFINITY CAPTURE.

All products are supported by an experienced team of software developers and application engineers. We understand your imaging needs and are here to help you with your integration and development.

Performance Features

- ☐ High-speed USB 2.0 (480Mbits/sec) interface eliminates a framegrabber and facilitates ease of installation on both laptop and desktop computers
- □ Available in color or monochrome
- Cooled feature reduces thermal noise during low light fluorescent imaging
- □ Low noise characteristic of the INFINITY3-1 progressive scan 1.4 megapixel CCD image sensor results in crisp color quality for the most demanding brightfield, phase contrast, and fluorescent applications including GFP, FISH, NIR, FRET, life science and geology
- Full color sub-windowing allows for rapid focus and scanning of samples: 15 fps at full 1392x1040 resolution
- □ Select 8 & 12-bit pixel data modes
- The RGB data captured through three, 12 bit channels, providing 36-bits of color image information resulting in 4096 color intensity values
- Camera control through an intuitive user TWAIN interface results in rapid image capture archiving and documentation for high throughput applications, demanding research environments and teaching facilities
- The INFINITY3-1 has a compact design equipped with a C-Mount facilitating installation on all microscope configurations including upright, inverted and stereo
- □ INFINITY3-1U cameras are software compatible with Windows 2K, Windows XP, Windows Vista and MAC OS 10.4 operating systems
- ☐ Full one (1) year warranty

Specifications

INFINITY 3-1

Camera Sensor

Image Sensor Sony ICX285 2/3" format, 1.4 megapixel color or

monochrome progressive scan CCD sensor

Effective Pixels 1392 X 1040, 1.4 million pixels

Frame Rate 15 fps at 1392x1040, increased through binning

and ROI

Digital Output 8 and 12-bit

Dark Current (e-/s) 0.15 electrons / pixel / s when cooled

Pixel Size 6.45μm X 6.45μm Full well capacity >18,000 electrons

Readout Noise 8 e- rms

Cooling type Hermetically sealed and dry gas filled Peltier

cooling to 25 degrees Celsius below ambient

Readout Frequency 28.6 MHZ

Power Requirement External 5VDC - 3amp

Power Consumption ~2.5 watts uncooled / ~8.5 watts cooled

Operating Temperature 0° C to +50° C

Operating Humidity 5%-95%, Non-condensing

Integration Time 3.5 ps to 20 minutes
Shutter Global shutter

Auto Exposure Automatic / Manual
White Balance Automatic / Manual

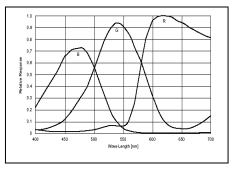
Gain Programmable / 1 to 10X

Interface USB 2.0 high-speed interface

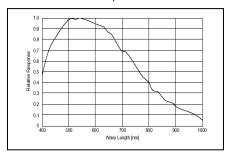
Dimensions (L x W x H) 3.85 x 3.5 x 2.446 inches

Mass **780g**


Binning Options 2x2, 3x3, 4x4

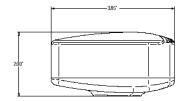


Color Response Curve



Mono Response Curve





Applications

Fluorescent Microscopy

Green Fluorescent Protein Applications

Fluorescent In Situ Hybridization

DNA Analysis

Live Cell Imaging

Brightfield, Darkfield, DIC/Phase techniques

Near IR Applications

Histology, Pathology and Cytology

Forensic Analysis

Semiconductor Inspection Metallurgical Microscopy

Ordering Information

INFINITY 3-1C

- Color 1.3 MP Cooled CCD Camera

INFINITY3-1M

- Monochrome 1.3 MP Cooled CCD Camera

LuSDK

- Software Developer's Kit and Accessories

Full customization available to meet your exact needs!